Add a new dimension to your playground.



PORTABLE PERFORMANCE SURFACE











One simple system, so many options.


AstroTile 120 SuperSport

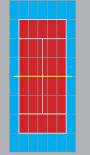








20m 6 lane / 30m 4 lane / 60m 2 lane

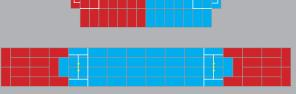












Mini Football / Mini Hockey / Cricket

PopUpArena's innovation for 2012 is **AstroTile120** SuperSport - an easy, quick portable performance surface to dramatically improve the playing sport experience for young people.

Our unique interlocking tiles can be set out, in as little as 30 minutes, to create running tracks, courts or pitches for many different sports (some illustrated). The system can be used indoors or outdoors and comes complete with 120 sqm of surface, ramped safety edges, storage trolley, cassettes of re-usable marking tape and a comprehensive set up guide.

"Our children love this surface to play a variety of sports on. It is an excellent addition to our current playground markings, very versatile and great value for money." Lesley Lawrence, Head West Byfleet Junior School

Easy set up by 2 people in as little as 30 minutes.

















- "From a coaching perspective this surface is excellent. Safe, consistent and grippy even in the wet and forgiving on young muscles and joints. It is durable, looks very professional, is quick and easy to set up and gives a whole new dimension to our in-school coaching programmes."
- **David Ghosh, MD, Inclusive Coaching**

- Ideal for many sports and activities
- Portable and easy to setup
- Safe, durable surface
- Inside or outside use
- More equipment options
- Excellent value for money



www.popuparena.com

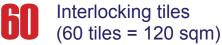
Technical information

AstroTile 120 SuperSport

PORTABLE PERFORMANCE SURFACE

AstroTile 120 SuperSport package includes the following equipment:-






High performance, durable tile with textile surface laminated to a perforated foam cushion. Indoor and outdoor use.

Dimensions:

Length 2.0 m Width 1.0 m Thickness 18 mm

Colours available





Ramped safety edges

Foam ramped edges to provide easy and safe access onto and off the tile surface.

Dimensions:

Length 1.0 m Width 110 mm Thickness 18 mm



Bespoke, compact storage trolley

Specially designed compact storage trolley with removable sides and ends. Easy and manoeuvrable over most surfaces.

Dimensions:

Length 2.1 m Width 1.2 m Height 1.4 m


Weight 300 kg (loaded)



Reels of white line marking tape

Re-usable hook tape which attaches and grips securely to the tile to mark out each sport.

Set up manual



Enquiries and orders +44 (0)20 8879 3030

info@popuparena.com www.popuparena.com

